

Precision Rotary Sensor potentiometric

Series IPX 7900



Special features

- very durable design for extreme environmental conditions
 absolute potentiometric mea-
- suring system
 angle ranges 120°, 200° or
- angle ranges 120°, 200° or 350° in one or two channel versions
- increased corrosion protection by shaft made of stainless steel and anodized aluminium housing; sea water resistant
- very good linearity
- high resolution
- no mechanical rotation limit
- splash water proof
- high temperature resistant
- high life time, >100 Mio. movements, even under high vibration environments
- full redundant version with 2 separate connections, fulfills SIL3 according to IEC61508

This angle sensor was developed for rough operation under extreme environmental conditions in mobile applications.

Equipped with a conductive plastic resistance element and a long term stable multifinger wiper, the IPX angle sensor is suitable for durable operation even under challenging conditions.

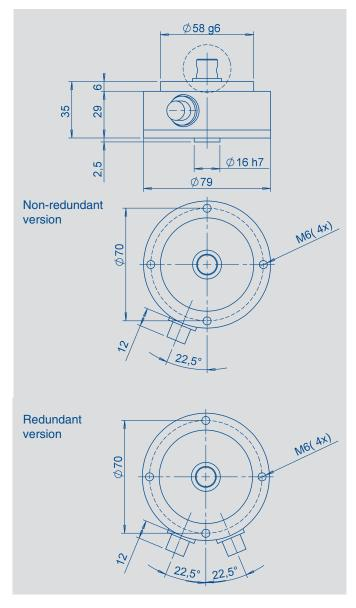
A durable full metal housing, a continuous stainless steel shaft with double ball bearing with large distance as well as an interlocking top cover protect the wiper from outer force effects.

Hermetic sealing and the accuracy and reliability of the absolute angle measurement are further special features of this sensor. The massive but compact design allows the direct connection of the shaft using a strong lever arm or other couplings.

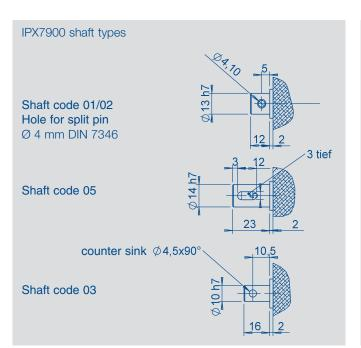
This sensor's main application is the measurement of the steering angle in electrohydraulic steering systems.

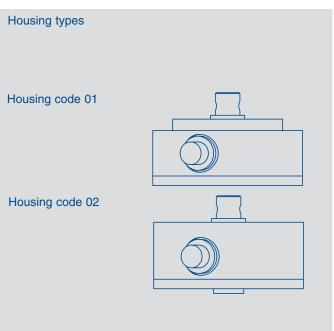
The centering of the housing is provided by a 58g6 mm centering diameter or - if mounted overhead - by a 16h7 mm diameter in the top cover.

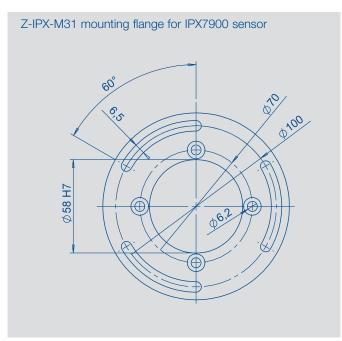
A POM shaft can be employed alternatively for enhanced isolation requirements.



Description				
Size	Ø 79 mm, h 35 mm (without shaft)			
Housing	anodized aluminium; salt spray resistant			
Shaft	stainless steel (1.4305)			
Bearing	double ball bearings with large distance			
Resistance element	conductive plastic			
Wiper	precious metal multifinger wiper			
Electrical connections	cable output with PG screw M12 plug			



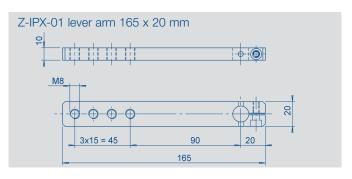


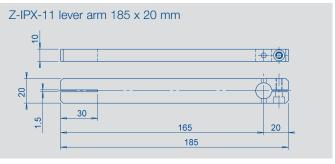


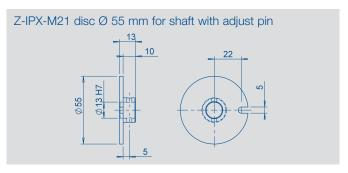
Connector pin assignment									
Signal	Connector output		Cable output						
	redundant Pin-No.	redundant Pin-No.	redundant Wire marking	redundant g Wire marking					
System 1/1	S1/ 1	S1/ 1	K1/ "1"	K1/ "1"					
System 1/2	S1/ 2	S1/2	K1/ GN/YE	K1/ GN/YE					
System 1/3	S1/3	S1/3	K1/ "2"	K1/ "2"					
System 2/1	-	S2/ 1	-	K2/ "1"					
System 2/2	-	S2/ 2	-	K2/ GN/YE					
System 2/3	-	S2/3	-	K2/ "2"					

S1 = connector No. 1, S2 = connector No. 2, K1 = cable output No. 1, K2 = cable output No. 2

Electrical Data				
Electrical range	120 ±2	200 ±2	350 ±2	۰
Nominal resistance	2	2	5	kΩ
Resistance tolerance	± 15			%
Repeatability	0.002 (0.007°)			%
Temperature coefficient of the output to applied voltage ratio	typ. 10			ppm/K
Independent linearity	≤ ±0,2	≤ ±0,1	≤ ±0,1	%
Max. permissible applied voltage	42			V
Recommended operating wiper current	≤ 10			μА
Max. wiper current in case of malfunction	10			mA
Insulation resistance (500 VDC, 1 bar, 2 s)	> 100			ΜΩ
Dielectric strength (50 Hz, 2 s, 1 bar, 500 VAC)	≤ 1000 with POM-shaft ≤ 3000			V RMS V RMS
Mechanical Data				
Dimensions	see drawings			
Mounting	4 screws M6 or M5 (depends on mount			ting style)
Mechanical travel	360 conti	360 continous		
Permitted shaft load (static or dynamic force)	300 (axial), 400 (radial)		N	
Torque max.	4		Ncm	
Maximum operational speed	50		min ⁻¹	
Weight approx.	0,5		kg	
Environmental Data				
Temperature range Operation and storage temperature	-40+120 (M12 plug) -40+100 (cable output)		°C °C	
Vibration	52000 A _{max} = 0,75 a _{max} = 5			Hz mm g
Shock	50 11			g ms
Life time	> 100 x 10 ⁶		moven	
Protection class	IP 69k (with PG connection) IP 67 (M12 plug with fastened connector)			



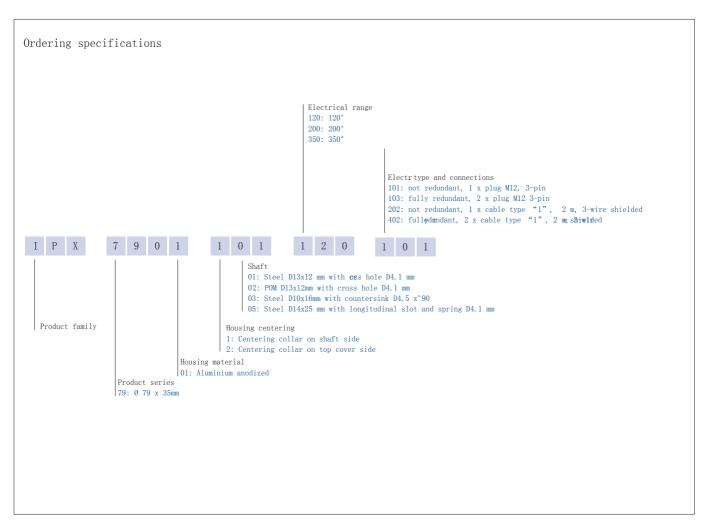




M esswertaufnehmer OHG
Postfach 4220
73745 Ostfildern (Ruit)
Horbstraße 12
73760 Ostfildern (Ruit)
Tel. +49 7114489-0
Fax. +49 7114489-150
info@novotechnik.de
www.novotechnik.de

Novotechnik

© 01/2008 Art.-Nr.: 062 718 Subject to changes Printed in Germany



Important Accessories

All the values given in this • Lever arm 165 x 20 mm, data sheet for linearity, lifZ-IPX-01, Art.No. 056501 and temperature coefficient in • Lever arm 185 x 20 mm, the voltage dividing mode areZ-IPX-11, Art.No. 056502 quoted for the device opera- • Disc 0 70 mm ting with the wiper voltage Z-IPX-21, Art.No. 056503 driving on operational amplif • Mounting plate working as a voltage followerZ-IPX-31, Art.No. 056504 where virtually no load is applied to the wiper \leq 10 μ A).